

Hall Effect Base Linear Current Sensor

Features:

- Low noise analog signal path
- 1.5Ω internal conductor resistance
- Output voltage proportional to AC and DC current
- Min.sensing current 0~0.25A at 5V voltage supply
- High Sensitivity 7.0mV/mA
- Wide operating voltage range 3.0~12 V.
- Low operating current 3mA
- Nearly zero magnetic hysteresis.
- Ratiometric output from supply voltage
- 4K Hz bandwidth
- Isolation voltage 1000V




Functional Description:

The Winson WCS38A25 provides economical and precise solution for both DC and AC current sensing in industrial, commercial and communications systems. The unique package allows for easy implementation by the customer. Typical applications include motor control, load detection and management, over-current fault detection and any intelligent power management system etc...

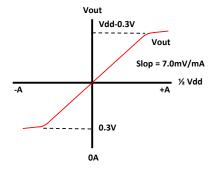
The WCS38A25consists of a precise, low-temperature drift linear hall sensor IC with temperature compensation circuit and a current path with 1.5Ω typical internal conductor resistance. This extremely low resistance can effectively reduce power loss, operating temperature and increase the reliability greatly. Applied current flowing through this conduction path generates a magnetic field which is sensed by the integrated Hall IC and converted into a proportional voltage.

The terminals of the conductive path are electrically isolated from the sensor leads. This allow the WCS38A25current sensor to be used in applications requiring electrical isolation without the use of opto-isolators or other costly isolation techniques and make system more competitive in cost.





Vout vs. Primary Current



Absolute Maximum Range

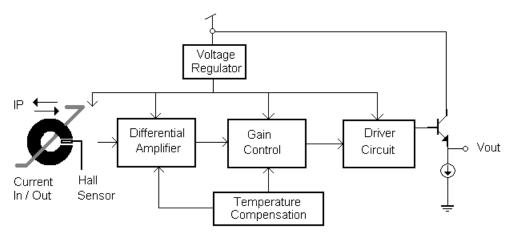
Supply Voltage, Vdd	14V
Pass Current, IP	- 0.5A
Output Current Sink	0.4mA
Output Current Source	2mA
Basic Isolation Voltage 1	V000
Operating Temperature Range, Ta	
	-125ºC
Storage Temperature Range, Ts	
	-150°C
Power Dissipation, Pd	1W

Order Information

(Vdd = 5V)

Part No.	Sensitivity	Current range		
WCS38A25	7.0mV/mA	DC: ±0 ~ 0.25A		
	7.UMV/MA	AC: rms 0.18A		

Function Block:

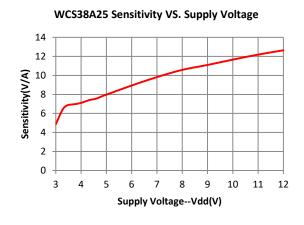




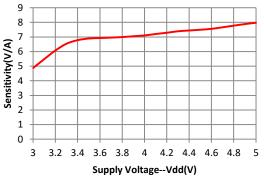
Electrical Characteristics:			(T=+25°C, Vdd=5.0V)			
Characteristic	Symbol	Test Conditions	Min	Тур	Max	Units
Supply Voltage	Vdd	_	3.0	_	12	V
Supply Current	Isupply	IP = 0 A	_	3.5	6.0	mA
Zero Current Vout	V0G	IP = 0 A	2.3	2.5	2.7	V
Primary Conductor Resistance	Rprimary	IP = 0.12 A	_	1.5	_	Ω
Sensitivity	△ Vout	IP = 0.2 A	6.0	7.0	8.0	mV/mA
Bandwidth	BW	_	_	10	_	kHz
Measurable Current Range	MCR	Vdd=5V (DC Mode)	_	±0.25	_	Α
		Vdd=5V (AC RMS)	_	0.18	_	
Temperature Drift	△ Vout	IP = 0 A	_	±1.0	_	mV/°C
Output Noise	V_{Np-p}	IP = 0 A	_	15	_	m\/
	V _{Np-p(0.01uF)}	IP = 0 A, C = 0.01uF	_	3	_	mV

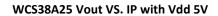
^{1.} All output-voltage measurements are made with a voltmeter having an input impedance of at least $100k\Omega$

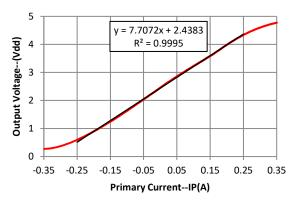
Characteristic Diagrams:



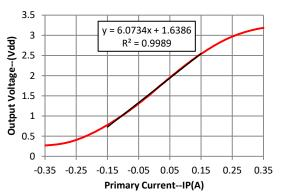
WCS38A25 Sensitivity VS. Supply Voltage 9 8





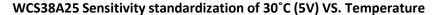


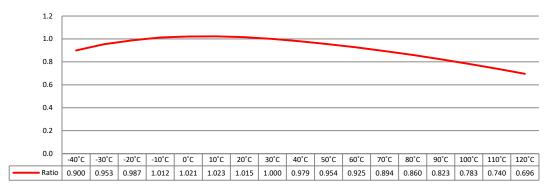
WCS38A25 Vout VS. IP with Vdd 3.3V



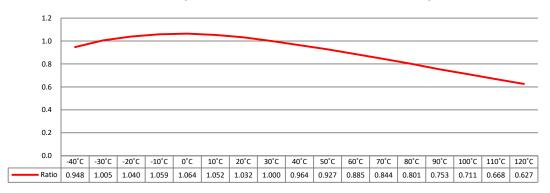
^{2.} Do not apply any 'resistor load' on output pin, it will degrade IC's performance.



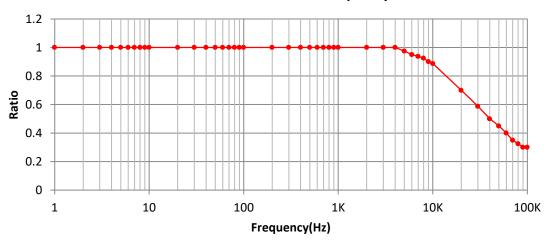




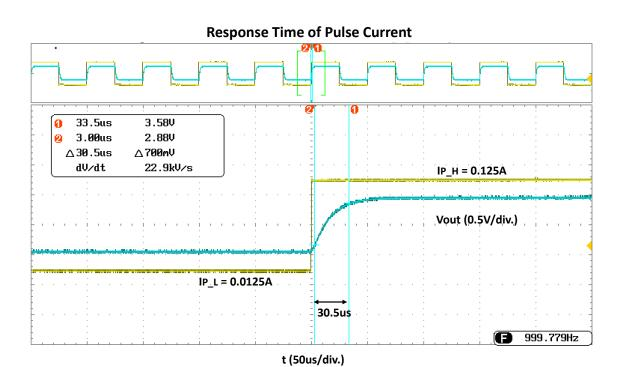
WCS38A25 Sensitivity standardization of 30°C (3.3V) VS. Temperature

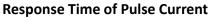


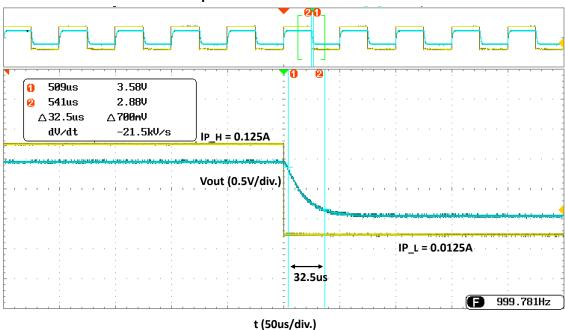
WCS38A25 Unit Gain VS. Frequency














Application Circuit:

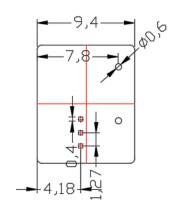


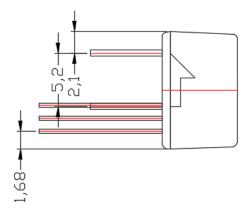
Capacitor C(0.01uF~0.1uF) is recommend to be connected between Vout and GND to reduce output noise.

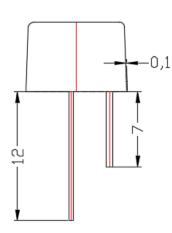


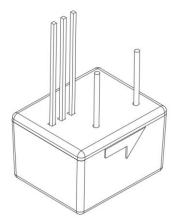
Package Information:

(Unit: mm)

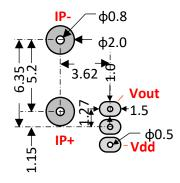








PCB Layout Reference View(Top View)



WCS Application Note: please refer to Winson Website -> Products-> Application Note -> WCS Application Note:

http://www.winson.com.tw/Product/83